

September 13, 2023

### Daily Currency & Commodities Outlook

Daily Recommendations						
Commodity/Index	Expiry	Action	Entry	Target	Stop Loss	Time Frame
Crude Oil	September	Buy	7290-7300	7420	7220	Intraday
USDINR	September	Sell	83.00-83.02	82.80	83.12	Intraday

#### **Research Analysts**

Raj Deepak Singh rajdeepak.singh@icicisecurities.com Saif Mukadam saif.mukadam@icicisecurities.com Anup Sahu anup.sahu@icicisecurities.com

## **Daily Snapshot**



#### **News and Developments**

- Spot Gold prices edged lower yesterday amid slight gain in dollar and rise in short term US treasury yields. US treasury yields traded in a narrow range as investors await key inflation figures that they believes will keep Fed from raising interest rates next week
- As per CME Fedwatch tool expectations for Fed to keep rate steady at the upcoming meeting stand at 93% while, prospects for increase by 25bps in November meeting stand at 40.4%
- Yield on benchmark US 10-year treasury note was down by 2 basis points to 4.268% and 2-year treasury yield, which typically moves in step with interest rate expectations rose 0.6 basis point to 5.001%
- US Dollar recouped some of its looses as market participants await inflation data due on Wednesday
- Crude oil price jumped more than 1.5% yesterday on a tighter supply outlook and OPEC confidence over the resilience of energy demand in major economies. OPEC monthly report forecast world oil demand to rise by 2.25 million barrels per day in 2024 unchanged from last month forecast
- The U.S. Energy Information Administration projected global oil output would rise to 101.2 million bpd in 2023 and 102.9 million bpd in 2024, while world demand will rise to 101.0 million bpd in 2023 and 102.3 million bpd in 2024. Additionally, EIA expects global oil inventories to decline by almost half million bpd in second half of 2023
- Copper prices edged lower amid slight gain in dollar and rising inventories at LME registered warehouses. Meanwhile, sharp downside was cushioned amid positive news from China's property market as developer Country Garden won approval from its creditors to extend repayment on 6 onshore bonds by 3 years

Price Performance						
Commodity	LTP (₹)	Change	LTP (\$)	Change		
Gold	58626	-0.52%	1913.67	-0.45%		
Silver	71934	-0.01%	23.07	-0.06%		
Copper	732.1	-0.18%	8391.00	-0.13%		
Aluminium	201.1	-0.27%	2196.50	-0.41%		
Zinc	220.7	-0.70%	2479.00	-1.22%		
Lead	187.1	-0.74%	2219.50	-1.31%		
WTI Crude Oil	7385	1.89%	88.84	1.78%		
US Nat Gas	229.9	5.94%	2.74	5.18%		

#### **Domestic Currencies**

Futures	Close	% Change	Open Interest	Change in Ol	Volume	Change in Vol
USDINR (26th Sep)	83.00	-0.10%	3818076	-65244	1760559	-762852
EJRINR (26th Sep)	89.01	-0.20%	126877	536	87137	-8544
CBPINR (26th Sep)	103.50	-0.42%	207989	23231	208160	51971

# Daily Strategy Follow-upCommodity/IndexExpiryActionEntryTargetStoplossCommentCopperSeptemberBuy730.5-731737727Profit Booked

83.05-83.06

82.90

83.15

USDINR

September

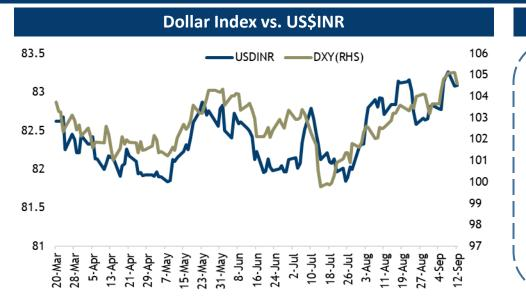
Sell

Source: Bloomberg, Reuters, ICICI Direct Research

Profit Booked

## **Currency Outlook**





#### **EURINR vs. GBPINR**



#### **Rupee Outlook**

Rupee appreciated a bit on Tuesday to 82.92 ahead of the key economic numbers. Meanwhile the stronger dollar and higher crude oil prices checked its gains.

The pair is expected to face the hurdle near 83.10 and move back towards 82.80 amid strong factory output data. The Factory output grew to five month high of 5.7% in July. Meanwhile, sticky inflation numbers, which is still above RBI's higher band of 6% could force the RBI to keep its liquidity conditions tight. Now the investors will eye on today's key US CPI numbers, which could provide more clues to the future rate path. USDINR is expected to consolidate in the range of 82.80-83.10.

#### **Euro and Pound Outlook**

Euro remained under pressure on Tuesday amid firm dollar. But better than expected German ZEW economic sentiments supported the pair bounce back towards 1.075. The pair is likely to move inside the range of 1.0710-1.0780 ahead of the key economic numbers. Above 1.0780 it would extend its rebound towards 1.0820. EURINR is likely to find the support near 88.90 and move back towards 89.40 mark

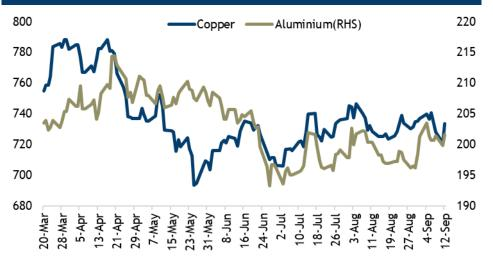
The pound edged lower despite better than expected job numbers in August. The pair is still holding the key support of 200 day EMA at 1.2450. We expect the pair to consolidate in the band of 1.2450-1.2550 ahead of key economic numbers. However, expectation of weaker GDP numbers could restrict the upside in the pair. GBPINR is expected to face the hurdle near 104 and weaken towards 103.30.

## Metal's Outlook





#### MCX Copper vs. Aluminium



#### **Bullion Outlook**

- Spot gold is likely to slip further towards \$1900 levels as long as it sustains below \$1920 levels amid rise in US treasury yields. Further, investors will await for inflation figures along with produce price index and retail sales data as it could influence Fed policymakers decisions. Furthermore, market participants fear that rising crude oil prices will hurt headline inflation in turn forcing major central banks across globe to keep rates elevated.
- MCX Gold prices is likely to move south towards 58,300 level as long as it trades below the resistance level of 58,900 levels
- MCX Silver is expected to slip further towards 71,300 level as long as it sustains below 72,500 level

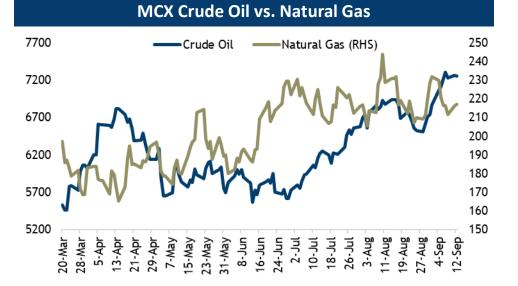
#### **Base Metal Outlook**

- Copper prices are expected to trade with negative bias amid weak global market sentiments and rising copper inventories. Stockpiles at LME registered warehouses increased to 135,659 tons, highest since last October. Additionally, investors fear that slowdown in major economies will dent demand for industrial metal. Additionally, spurt of home sales in China's biggest cities is losing momentum. Sales of existing homes plunged 35% to 1700 units last weekend. Across China, transactions continued to drop falling more than 20% by area, according to China index holdings.
- MCX Copper may slip further towards 725 levels as long as it trades below 735 levels
- MCX aluminium is expected to move downward towards 199.50 level as long as it stays below resistance level of 202.00 level

Source: Bloomberg, Reuters, ICICI Direct Research

# **Energy Outlook**





#### Energy Outlook

- NYMEX Crude oil is expected to rise further till \$90 on weak dollar and expectation of tighter global oil supply. Further, fears of supply disruption in Libya will support oil prices. As per report, Libya is shutting 4 of its eastern oil export terminal due to deadly storm. Additionally, investors will keep an eye on weekly EIA inventory figures. Meanwhile, according to market sources citing American Petroleum Institute figures, Crude stock rose by about 1.2 million barrels last week and gasoline and distillate stockpiles rose by 4.2 million barrels and 2.6 million barrels respectively
- MCX Crude oil October is likely to rise further towards 7420 level as long as its sustains above 7220 levels
- MCX Natural gas is expected to move upwards towards 235 level as
  long as it stays above 220 level on forecast of hot US temperatures

#### **Daily Currency Pivot Levels**

Futures	S2	S1	Pivot	R1	R2
US\$INR (Sep)	82.85	82.93	83.00	83.07	83.14
US\$INR (Oct)	82.85	82.98	83.08	83.20	83.30
EURINR (Sep)	88.73	88.87	89.10	89.24	89.47
EURINR (Oct)	88.95	89.09	89.31	89.44	89.66
GBPINR (Sep)	103.06	103.28	103.65	103.88	104.25
GBPINR (Oct)	103.20	103.42	103.78	104.00	104.36
JPYINR (Sep)	56.56	56.62	56.74	56.80	56.92
JPYINR (Oct)	56.93	56.99	57.11	57.17	57.28

#### **Daily Commodity Pivot Levels**

Commodity	S2	S1	Pivot	R1	R2
Gold	58239	58432	58714	58907	59189
Silver	70934	71434	71842	72342	72750
Copper	727.1	729.6	732.6	735.1	738.2
Aluminium	199.9	200.5	201.4	202.0	203.0
Zinc	217.9	219.3	221.3	222.7	224.7
Lead	185.6	186.4	187.4	188.2	189.2
Crude Oil	7200	7293	7346	7439	7492
Nat Gas	212	221	226	235	240

### **Key Parameters**



Major Currency Pairs							
Currencies	Close	Pvs. Close	% Change				
DXY	104.71	104.57	0.14%				
US\$INR	82.92	83.03	-0.13%				
EURUSD	1.0754	1.0750	0.04%				
EURINR	88.92	89.10	-0.21%				
ŒPUSD	1.2490	1.2509	-0.15%				
ŒPINR	103.41	104.07	-0.63%				

#### **10** year government - Global Bonds Yields

Country	Close	Pvs. Close	Change
India	7.228	7.245	-0.017
US	4.280	4.288	-0.0079
Germany	2.643	2.638	0.005
UK	4.416	4.472	-0.056
Japan	0.711	0.709	0.002

US	Crude Stocks Change	(Barrels)			LME Warehouse Stoc	ks (Tonnes)
Release Date	Time (IST)	Actual	Forecast	Commodity	Current Stock	Change in Stock
9/7/2023	8:30 PM	-6.3M	-2.06M	Copper	135650	1125
8/30/2023	8:00 PM	-10.6M	-2.2M	Aluminium	493875	-2000
8/23/2023	8:00 PM	-6.1M	-2.9M	Zinc	138400	-3375
8/16/2023	8:00 PM	-6.0M	-2.4M	Lead	53125	575
8/9/2023	8:00 PM	5.9M	2.1M	Nickel	38280	0
8/2/2023	8:00 PM	-17M	-0.9M			
7/26/2023	8:00 PM	-0.6M	-2.20M			

% Change

0.84%

-0.40%

-2.38%

1.09%

0.00%

### **Economic Calendar**



Date & Time (IST)	Country	Data & Events	Actual	Expected	Previous	Impact
Monday, September 11, 2023						
1:30 PM	China	New Loans	1360B	1275B	346B	Medium
Tuesday, September 12, 2023						
11:30 AM	UK	Claimant Count Change	0.9K	17.1K	29.0K	High
11:30 AM	UK	Average Earnings Index 3m/y	8.50%	8.20%	8.20%	Medium
2:30 PM	Europe	German ZEW Economic Sentiment	-8.90	-15.00	-12.30	Medium
5:30 PM	India	Industrial Production	5.70%	4.1%	3.7%	Medium
5:30 PM	India	Inflation Rate	6.83%	6.8%	7.4%	High
Wednesday, September 13, 2023						
11:30 AM	UK	GDP m/m		-0.2%	0.5%	High
2:00 PM	Europe	Industrial Production m/m		-0.6%	1.8%	Medium
6:00 PM	US	CPI y/y		3.6%	3.2%	High
8:00 PM	US	Crude Oil Inventories		-	(-6.3)M	Medium
Thursday, September 14, 2023						
5:45 PM	Europe	Main Refinancing Rate		4.25%	4.25%	High
6:00 PM	US	PPI m/m		0.4%	0.3%	High
6:00 PM	US	Retail Sales m/m		0.2%	0.7%	High
6:00 PM	US	Unemployment Claims		225k	216k	High
6:15 PM	Europe	ECB Press Conference		-	-	High
Friday, September 15, 2023						
7:30 AM	China	Industrial Production y/y		3.9%	3.7%	High
7:30 AM	China	Retail Sales y/y		3.00%	2.50%	Medium
6:00 PM	US	Empire State Manufacturing Index		-9.50	-19.00	High
6:45 PM	US	Industrial Production m/m		0.20%	1.00%	High
7:30 PM	US	Prelim UoM Consumer Sentiment		69.20	69.50	High





Pankaj Pandey	Head – Research	pankaj.pandey@icicisecurities.com
	ICICI Direct Research Desk,	
	ICICI Securities Limited,	
	Third Floor, Brillanto House,	
	Road No 13, MIDC,	
	Andheri (East)	
	Mumbai – 400 093	
	research@icicidirect.com	

### Disclaimer



I/We, , Raj Deepak Singh BE, MBA (Finance), Saif Mukadam BSc, MMS (Finance), Anup Sahu BSc, MBA (Finance) Research Analysts, authors and the names subscribed to this report, hereby certify that all of the views expressed in this research report accurately reflect our views about the subject issuer(s) or security: that all of the views expressed in this research report accurately reflect our views about the subject issuer(s) or security: that no part of our compensation was, is, or will be directly or indirectly related to the specific recommendation(s) or view(s) in this report. It is also confirmed that above mentioned Analysts of this report have not received any compensation from the companies mentioned in the report.

#### Terms & conditions and other disclosures:

ICICI Securities Limited (ICICI Securities) is a full-service, integrated investment banking and is, inter alia, engaged in the business of stock brokering and distribution of financial products.

ICICI Securities is Sebi registered stock broker, merchant banker, investment adviser, portfolio manager and Research Analyst. ICICI Securities is registered with Insurance Regulatory Development Authority of India Limited (IRDAI) as a composite corporate agent and with PFRDA as a Point of Presence. ICICI Securities Limited Research Analyst SEBI Registration Number – INIHO0000990. ICICI Securities Limited SEBI Registration is INZ000183631 for stock broker. Registered Office Address: ICICI Venture House, Appasaheb Marathe Marg, Prabhadevi, Mumbai – 400 025. CIN: L67120MH1995PLC086241, Tel: (91 22) 6807 7100. ICICI Securities is a subsidiary of ICICI Bank which is India's largest private sector bank and has its various subsidiaries engaged in businesses of housing finance, asset management, life insurance, general insurance, venture capital fund management, etc. ("associates"), the details in respect of which are available on www.icicibank.com.

#### Investments in securities market are subject to market risks. Read all the related documents carefully before investing.

Registration granted by Sebi and certification from NISM in no way guarantee performance of the intermediary or provide any assurance of returns to investors. None of the research recommendations promise or guarantee any assured, minimum or risk-free return to the investors.

Name of the Compliance officer (Research Analyst): Mr. Atul Agrawal Contact number: 022-40701000 E-mail Address: complianceofficer@icicisecurities.com

For any queries or grievances: Mr. Prabodh Avadhoot Email address: headservicequality@icicidirect.com Contact Number: 18601231122

ICICI Securities is one of the leading merchant bankers/ underwriters of securities and participate in virtually all securities trading markets in India. We and our associates might have investment banking and other business relationship with a significant percentage of companies covered by our Investment Research Department. ICICI Securities and its analysts, persons reporting to analysts and their relatives are generally prohibited from maintaining a financial interest in the securities or derivatives of any companies that the analysts cover.

Recommendation in reports based on technical and derivative analysis centre on studying charts of a stock's price movement, outstanding positions, trading volume etc as opposed to focusing on a company's fundamentals and, as such, may not match with the recommendation in fundamental reports. Investors may visit icicidirect.com to view the Fundamental and Technical Research Reports.

Our proprietary trading and investment businesses may make investment decisions that are inconsistent with the recommendations expressed herein.

The information and opinions in this report have been prepared by ICICI Securities and are subject to change without any notice. The report and information contained herein is strictly confidential and meant solely for the selected recipient and may not be altered in any way, transmitted to, copied or distributed, in part or in whole, to any other person or to the media or reproduced in any form, without prior written consent of ICICI Securities. While we would endeavour to update the information herein on a reasonable basis, ICICI Securities is under no obligation to update or keep the information current. Also, there may be regulatory, compliance or other reasons that may prevent ICICI Securities from doing so. Non-rated securities indicate that rating on a particular security has been suspended temporarily and such suspension is in compliance with applicable regulations and/or ICICI Securities policies, in circumstances.

This report is based on information obtained from public sources and sources believed to be reliable, but no independent verification has been made nor is its accuracy or completeness guaranteed. This report and information herein is solely for informational purpose and shall not be used or considered as an offer document or solicitation of offer to buy or sell or subscribe for securities or other financial instruments. Though diseminated to all the customers simultaneously, not all customers may receive this report at the same time. ICICI Securities or other financial instruments as customers investment or strategy is suitable or a representation that and vice or a representation to at standy or our specific circumstances. The securities discussed and tax advice or a representation that and not be used or suitable for all investors, who must make their own investment decisions, based on their own investment objectives, financial positions and needs of specific recipient. This may not be taken in substitution for the exercise of independent judgment by any recipient. The recipient should independently evalue the investment risks. The value and return on investment may vary because of changes in interest rates, foreign exchange rates or any other reason. ICICI Securities accepts no liabilities whatsoever for any loss or damage of any kind arising out of the use of this report. Past performance is not necessarily a guide to change without notice.

ICICI Securities or its associates might have managed or co-managed public offering of securities for the subject company or might have been mandated by the subject company for any other assignment in the past twelve months.

ICICI Securities or its associates might have received any compensation from the companies mentioned in the report during the period preceding twelve months from the date of this report for services in respect of managing or co-managing public offerings, corporate finance, investment banking or merchant banking, brokerage services or other advisory service in a merger or specific transaction.

ICICI Securities or its associates might have received any compensation for products or services other than investment banking or merchant banking or brokerage services from the companies mentioned in the report in the past twelve months.

ICICI Securities encourages independence in research report preparation and strives to minimize conflict in preparation of research report. ICICI Securities or its associates or its analysts did not receive any compensation or other benefits from the companies mentioned in the report or third party in connection with preparation of the research report. Accordingly, neither ICICI Securities and their relatives have any material conflict of interest at the time of publication of this report.

Compensation of our Research Analysts is not based on any specific merchant banking, investment banking or brokerage service transactions.

ICICI Securities or its subsidiaries collectively or Research Analysts or their relatives do not own 1% or more of the equity securities of the Company mentioned in the report as of the last day of the month preceding the publication of the research report.

### Disclaimer



Since associates of ICICI Securities and ICICI Securities as an entity are engaged in various financial service businesses, they might have financial interests or actual/ beneficial ownership of one percent or more or other material conflict of interest in various companies including the subject company/companies mentioned in this report.

ICICI Securities may have issued other reports that are inconsistent with and reach different conclusion from the information presented in this report.

Neither the Research Analysts nor ICICI Securities have been engaged in market making activity for the companies mentioned in the report.

We submit that no material disciplinary action has been taken on ICICI Securities by any Regulatory Authority impacting Equity Research Analysis activities.

This report is not directed or intended for distribution to, or use by, any person or entity who is a citizen or resident of or located in any locality, state, country or other jurisdiction, where such distribution, publication, availability or use would be contrary to law, regulation or which would subject ICICI Securities and affiliates to any registration or licensing requirement within such jurisdiction. The securities described herein may or may not be eligible for sale in all jurisdictions or to certain category of investors. Persons in whose possession this document may come are required to inform themselves of and to observe such restriction.